

22-23 Climate Survey for Students

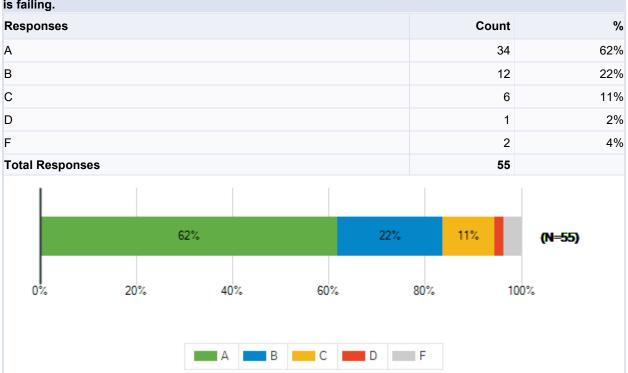
Survey Results

Ray Elementary

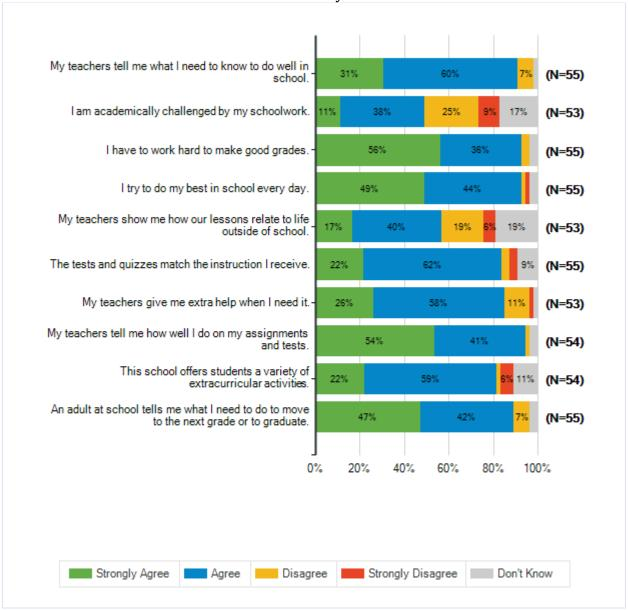
Lamar Consolidated ISD February 1 - March 21, 2023



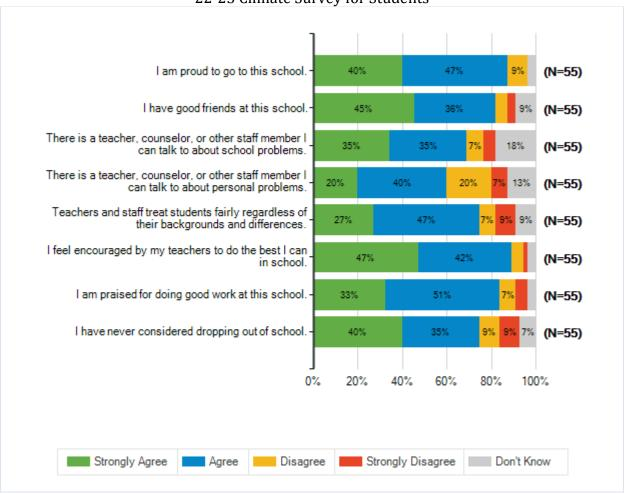
Students receive grades of A, B, C, D or F to report the quality of their work. What grade would you give the overall quality of the education at your school? On this scale, A represents outstanding, C is average and F is failing.



&r	bsp						
Нс	w strongly do you agree or d	lisagree wit	h each of th	e following sta	atements?		
		Strongly Agree	Agree	Disagree	Strongly Disagree	Don't Know	Total Responses
	My teachers tell me what I	17	33	4	0	1	
(a)	need to know to do well in school.	31%	60%	7%	0%	2%	55
	I am academically challenged	6	20	13	5	9	
(b)	by my schoolwork.	11%	38%	25%	9%	17%	53
	I have to work hard to make	31	20	2	0	2	
(c)	I have to work hard to make good grades.	56%	36%	4%	0%	4%	55
	I true to do mue boot in cobool	27	24	1	1	2	
(d)	I try to do my best in school every day.	49%	44%	2%	2%	4%	55
	My teachers show me how	9	21	10	3	10	
(e)	our lessons relate to life outside of school.	17%	40%	19%	6%	19%	53
	The tests and quizzes match	12	34	2	2	5	
(f)	the instruction I receive.	22%	62%	4%	4%	9%	55
	Musta albana aiya na aytna	14	31	6	1	1	
(g)	My teachers give me extra help when I need it.	26%	58%	11%	2%	2%	53
	My teachers tell me how well	29	22	1	0	2	
(h)	I do on my assignments and tests.	54%	41%	2%	0%	4%	54
	This school offers students a	12	32	1	3	6	
(i)	variety of extracurricular activities.	22%	59%	2%	6%	11%	54
	An adult at school tells me	26	23	4	0	2	
(j)	what I need to do to move to the next grade or to graduate.	47%	42%	7%	0%	4%	55



&n	bsp						
Но	w strongly do you agree or d	lisagree wit	h each of th	e following sta	atements?		
		Strongly Agree	Agree	Disagree	Strongly Disagree	Don't Know	Total Responses
	Lam proud to go to this	22	26	5	0	2	
(a)	I am proud to go to this school.	40%	47%	9%	0%	4%	55
	, I have good friends at this	25	20	3	2	5	
(b)	school.	45%	36%	5%	4%	9%	55
	There is a teacher, counselor,	19	19	4	3	10	
(c)	or other staff member I can talk to about school problems.	35%	35%	7%	5%	18%	55
	There is a teacher, counselor, or other staff member I can	11	22	11	4	7	
(d)	talk to about personal problems.	20%	40%	20%	7%	13%	55
	Teachers and staff treat students fairly regardless of	15	26	4	5	5	
(e)	their backgrounds and differences.	27%	47%	7%	9%	9%	55
	I feel encouraged by my	26	23	3	1	2	
(f)	teachers to do the best I can in school.	47%	42%	5%	2%	4%	55
	Lam praised for doing good	18	28	4	3	2	
(g)	I am praised for doing good work at this school.	33%	51%	7%	5%	4%	55
	I have never considered	22	19	5	5	4	
(h)	dropping out of school.	40%	35%	9%	9%	7%	55

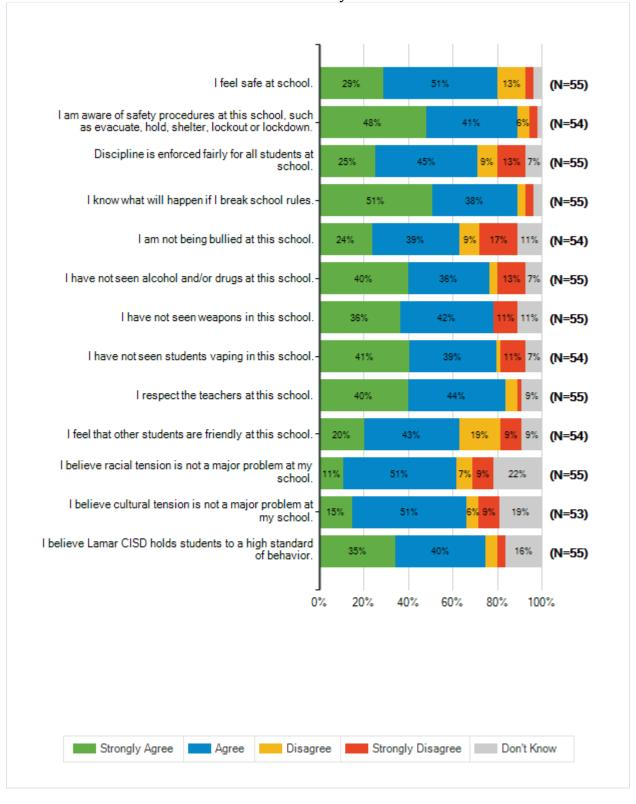


	nbsp	llaaa:::-: '4	h anch itt	a fallowing t	-1		
НС	ow strongly do you agree or d	Strongly Agree	Agree	Disagree	Strongly Disagree	Don't Know	Total Response
	I receive support that	8	29	4	3	11	
(a)	addresses my individual needs.	15%	53%	7%	5%	20%	55
	I receive the support I need to	24	24	1	0	4	
b)	prepare for the next grade level/life after high school.	45%	45%	2%	0%	8%	53
		16	28	7	1	3	
(c)	My teacher(s) is/are available when needed.	29%	51%	13%	2%	5%	55
		11	23	11	4	6	
(d)	I adapt to changes easily.	20%	42%	20%	7%	11%	55
		6	23	12	9	4	
(e)	I handle frustrations well.	11%	43%	22%	17%	7%	54
	I can complete all my	13	26	6	2	7	
(f)	assignments in a timely manner.	24%	48%	11%	4%	13%	54
	I receive support that addres		!	15%	53% 7	20%	(N=55)
		evel/life after l		45%	451	8% ((N=53)
	My teacher(s) is/are	e available w	hen needed	29%	51%	13%	(N=55)
	I	adapt to cha	nges easily	20%	42% 2	7% 11% ((N=55)
		l handle frust	rations well	11% 43%	22%	17% 7% ((N=54)
	I can complete all my assignr	ments in a tim	ely manner	24%	48%	11% 13%	(N=54)
			J 0%	6 20% 4	40% 60%	80% 100%	
	Strongly Agree	Agree	Disagre	Strong	gly Disagree	Don't Knov	v

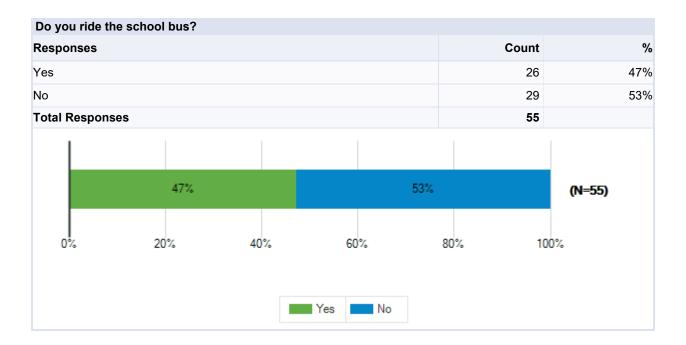
&r	nbsp								
How strongly do you agree or disagree with each of the following statements?									
		Strongly Agree	Agree	Disagree	Strongly Disagree	Don't Know	Total Responses		
	A principal, teacher, guidance counselor, or college &	0	0	0	0	0			
(a)	career facilitator has given me advice on how to apply for scholarships.	0%	0%	0%	0%	0%	0		
	A principal, teacher, guidance counselor, or college & career facilitator has given	0	0	0	0	0			
(b)		0%	0%	0%	0%	0%	0		
	A principal, teacher, guidance counselor, or college & career facilitator has explored post-high school career and education paths with me.	0	0	0	0	0			
(c)		0%	0%	0%	0%	0%	0		
	TI	here were n	o response	es to this qu	estion.				

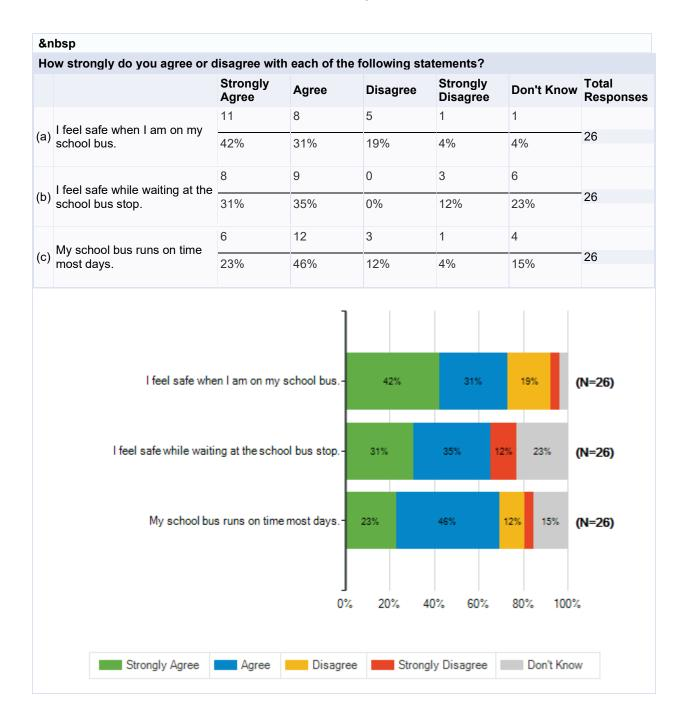
	w strongly do you agree or d	lisagree wit	h each of the	e following st	atements?		
		Strongly Agree	Agree	Disagree	Strongly Disagree	Don't Know	Total Responses
		28	19	5	1	2	
a)	My parents/guardians ask me about my day at school.	51%	35%	9%	2%	4%	55
	My parents/guardians	8	25	15	3	4	
b)	participate in school activities with me.	15%	45%	27%	5%	7%	55
	My parents/guardians	20	22	3	2	7	
	communicate with my teachers about how I am doing in school.	37%	41%	6%	4%	13%	54
	My parents/guardians or	19	23	6	3	4	
d)	other family members help me with my homework if I ask.	35%	42%	11%	5%	7%	55
	My parents/guardians ask me	e about my da	ay at school	51%	35	% 9% (N=55)
				51%	351	9%	N=55)
	My parents/guardians ask me My parents/guardians partic						N=55) N=55)
	My parents/guardians partion My parents/guardians comm	cipate in scho	ool activities with me. my teachers			27% 7% (
	My parents/guardians partic My parents/guardians comm about to My parents/guardians or other	cipate in scho unicate with how I am doir	ool activities with me. my teachers ng in school.	15% 48	5%	27% 7% (6% 13% (N=55)
	My parents/guardians partic My parents/guardians comm about to My parents/guardians or other	cipate in scho unicate with how I am doir family memb	ool activities with me. my teachers ng in school. ers help me work if I ask.	37% 35%	5% 41% 42%	27% 7% (6% 13% (N=55) N=54)
	My parents/guardians partic My parents/guardians comm about to My parents/guardians or other	cipate in scho unicate with how I am doir family memb	ool activities with me. my teachers ng in school.	37% 35%	5%	27% 7% (6% 13% (N=55) N=54) N=55)

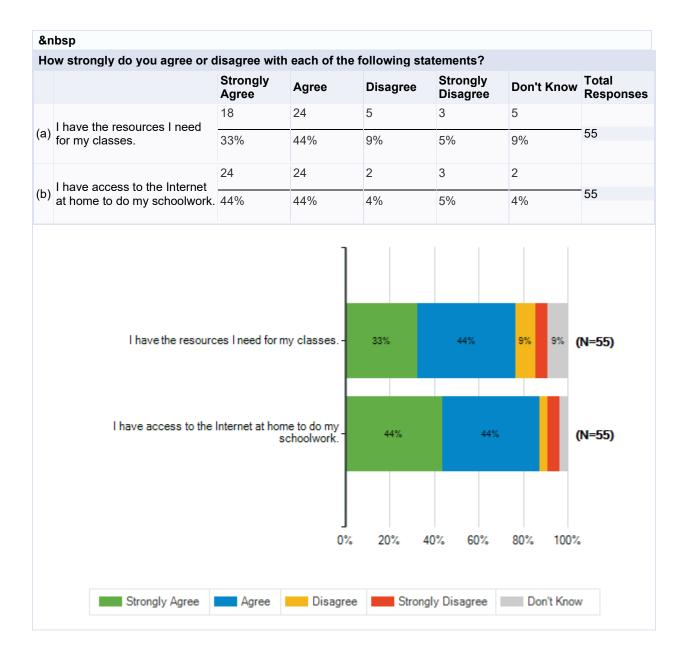
	bsp						
Ho	w strongly do you agree or d		h each of th	e following sta			
		Strongly Agree	Agree	Disagree	Strongly Disagree	Don't Know	Total Responses
		16	28	7	2	2	
(a)	I feel safe at school.	29%	51%	13%	4%	4%	55
	I am aware of safety procedures at this school,	26	22	3	2	1	
(b)	such as evacuate, hold, shelter, lockout or lockdown.	48%	41%	6%	4%	2%	54
	Dissiplies is suffered fride.	14	25	5	7	4	
(c)	Discipline is enforced fairly for all students at school.	25%	45%	9%	13%	7%	55
	Lknow what will bonnon if I	28	21	2	2	2	
(d)	I know what will happen if I break school rules.	51%	38%	4%	4%	4%	55
	Lam not being bullied at this	13	21	5	9	6	
(e)	I am not being bullied at this school.	24%	39%	9%	17%	11%	54
	I have not seen alcohol	22	20	2	7	4	
(f)	and/or drugs at this school.	40%	36%	4%	13%	7%	55
	I have not seen weapons in	20	23	0	6	6	
(g)	this school.	36%	42%	0%	11%	11%	55
	I have not seen students	22	21	1	6	4	
(h)	vaping in this school.	41%	39%	2%	11%	7%	54
	I respect the teachers at this	22	24	3	1	5	
(i)	school.	40%	44%	5%	2%	9%	55
	I feel that other students are	11	23	10	5	5	
(j)	friendly at this school.	20%	43%	19%	9%	9%	54
	I believe racial tension is not	6	28	4	5	12	
(k)	a major problem at my school.	11%	51%	7%	9%	22%	55
	I believe cultural tension is	8	27	3	5	10	
(I)	not a major problem at my school.	15%	51%	6%	9%	19%	53
	I believe Lamar CISD holds	19	22	3	2	9	
(m)	students to a high standard of behavior.	35%	40%	5%	4%	16%	55

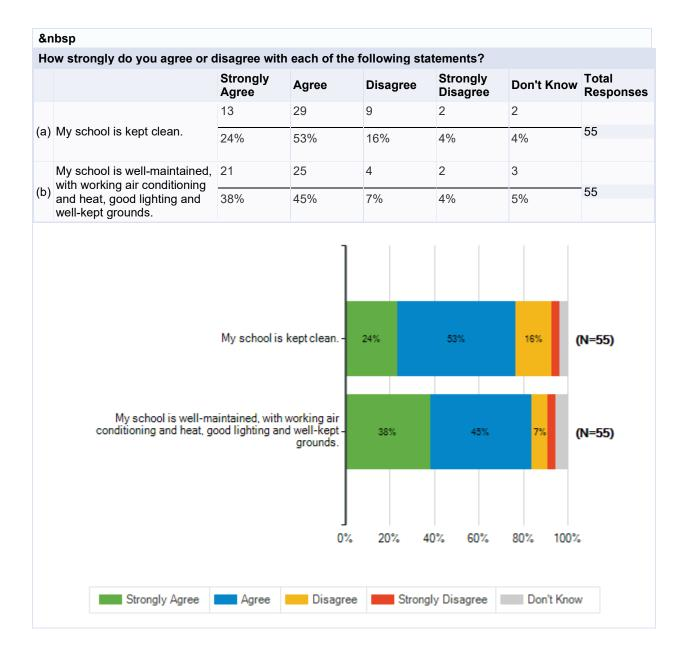


	llying						
		Strongly Agree	Agree	Disagree	Strongly Disagree	Don't Know	Total Responses
	If I tell a teacher or other adult that someone is bullying me,	18	24	3	4	6	
a)	that person will do something to help.	33%	44%	5%	7%	11%	55
	Otividanta hana madra it alaan	12	27	8	4	3	
o)	Students here make it clear that bullying is not tolerated.	22%	50%	15%	7%	6%	54
	Tanahara hara mada it alaar	27	22	2	4	0	
c)	Teachers here make it clear that bullying is not tolerated.	49%	40%	4%	7%	0%	55
	If I tell a teacher or othe bullying me, that person v			33%	44%	7% 11% (N=55)
		will do somet	hing to help. ¯	33%	44%	7% 11% (15% 7% 6% (•
	bullying me, that person v	will do somet t clear that bu	hing to help. ¬ Illying is not tolerated. ¬			15% 7% 6% (•
	bullying me, that person v Students here make it	will do somet t clear that bu	hing to help. Tillying is not tolerated.	22%	50%	15% 7% 6% (N=54)
	bullying me, that person v Students here make it	will do somet t clear that bu	hing to help. Tillying is not tolerated.	22%	50%	15% 7% 6% (N=54) N=55)



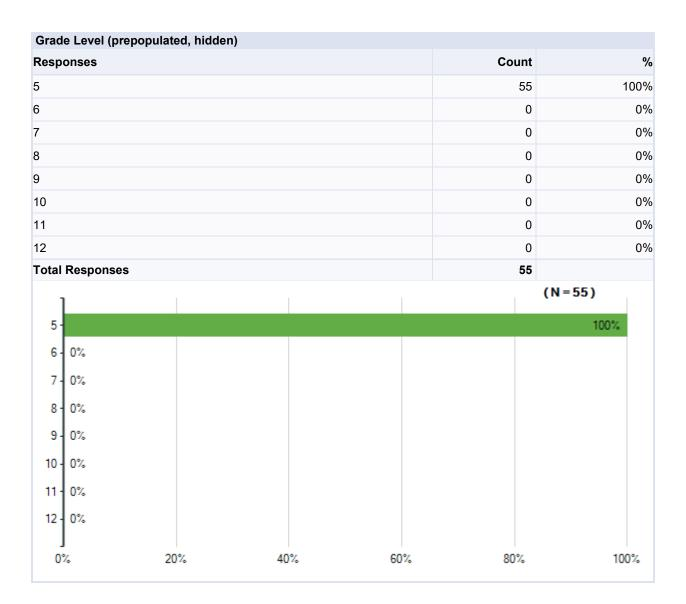


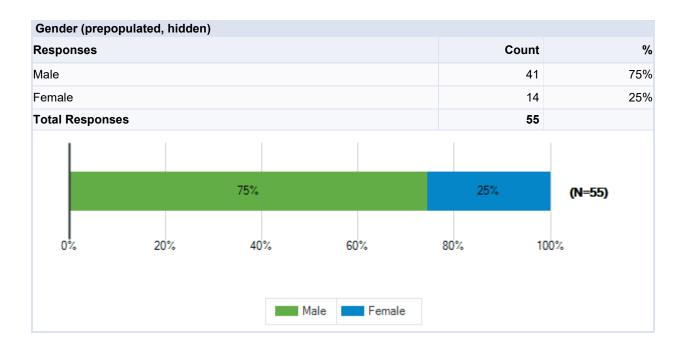


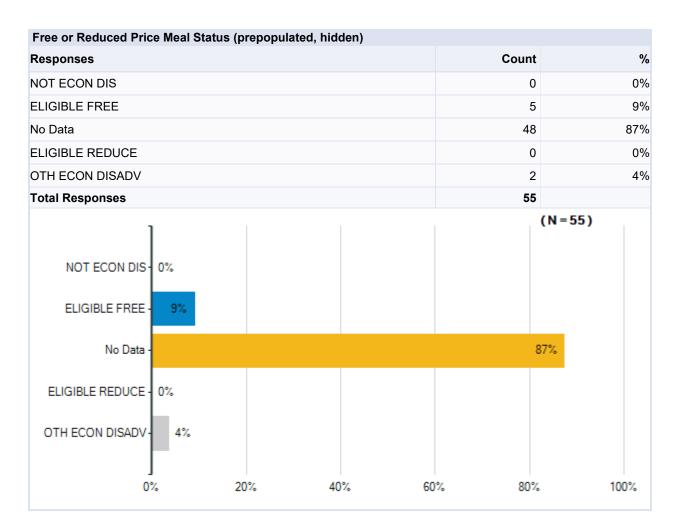


Overall Perceptions of Equity Thinking about Lamar CISD, how strongly do you agree or disagree with each of the following statements? Strongly Strongly **Total** Agree Disagree **Don't Know** Agree Disagree Responses 32 2 2 7 12 All students have equitable (a) access and opportunity to 55 22% 4% 4% 58% 13% succeed. 7 5 33 0 9 The district distributes (b) resources equitably to all 54 9% 61% 13% 0% 17% schools in the district. The campus equitably 6 33 1 1 13 represents students and (c) families of diverse 54 11% 61% 2% 2% 24% backgrounds. 6 32 0 0 17 (d) Curriculum materials are culturally diverse. 55 11% 58% 0% 0% 31% All students have equitable access and opportunity to 22% 58% 13% (N=55)succeed. The district distributes resources equitably to all schools in the district. 61% 17% (N=54)The campus equitably represents students and families 61% 24% (N=54)of diverse backgrounds. Curriculum materials are culturally diverse. - 11% 58% 31% (N=55)0% 20% 40% 60% 80% 100% Agree Strongly Agree Disagree Strongly Disagree Don't Know

Culture and Climate Thinking about your school, how strongly do you agree or disagree with each of the following statements? Strongly Strongly Total Agree Disagree **Don't Know** Agree Disagree Responses 22 30 0 0 3 School leaders and staff at (a) my school are welcoming to 55 0% 40% 55% 0% 5% families of all cultures. School leaders and staff at 22 28 0 4 1 my school are welcoming to 55 families of all economic 40% 51% 2% 0% 7% backgrounds. School leaders and staff at 22 27 2 1 3 my school are welcoming to (c) families of all 55 40% 49% 4% 2% 5% races/ethnicities. 17 30 0 7 1 School leaders and staff at (d) my school are welcoming to 55 31% 55% 2% 0% 13% families of all religions. 2 School leaders and staff at 20 29 1 3 my school are welcoming to families who speak 55 36% 53% 2% 4% 5% languages other than English. School leaders and staff at my school are welcoming to 40% 55% (N=55)families of all cultures. School leaders and staff at my school are welcoming to (N=55) 40% families of all economic backgrounds. School leaders and staff at my school are welcoming to 40% 49% (N=55)families of all races/ethnicities. School leaders and staff at my school are welcoming to 31% 55% 13% (N=55)families of all religions. School leaders and staff at my school are welcoming to 36% 53% (N=55)families who speak languages other than English. 0% 20% 40% 60% 80% 100% Strongly Agree Agree Disagree Strongly Disagree







Language Spoken at Home(prepopulated, hidden) Responses	Count	%
AFRIKAANS	0	0%
AKAN	0	0%
ALBANIAN, TOSK	0	0%
AMHARIC	0	0%
ARABIC	0	0%
BALINESE	0	0%
BENGALI	0	0%
BOSNIAN	0	0%
BURMESE	0	0%
CAMBODIAN	0	0%
CANTONESE	0	0%
CEBUANO	0	0%
CHAOCHOW/TEOCHIU	0	0%
CHINESE	0	0%
CROATIAN	0	0%
CROW	0	0%
CZECH	0	0%
EFIK	0	0%
ENGLISH	35	64%
ESKIMO	0	0%
ESTONIAN	0	0%
ETHIOPIC	0	0%
EWE	0	0%
FARSI	0	0%
FINNISH	0	0%
FRENCH	0	0%
FUKIEN/HOKKIEN	0	0%
GERMAN	0	0%
GUJARATI	0	0%
HAINANESE	0	0%
HAITIAN-CREOLE	0	0%
HAKKA	0	0%
HAUSA	0	0%
HEBREW	0	0%
HINDI	0	0%
HUNGARIAN	0	0%
IBO/IGBO	0	0%
ILONGGO	0	0%

22 25 diffiate but vey for betweenes		
INDONESIAN	0	0%
ITALIAN	0	0%
JAPANESE	0	0%
KACHE	0	0%
KONKANI	0	0%
KOREAN	0	0%
KRIO	0	0%
KURDISH	0	0%
LAOTIAN	0	0%
LINGALA	0	0%
LITHUANIAN	0	0%
LUGANDA	0	0%
MALAY	0	0%
MALAYALAM	0	0%
MANDARIN	0	0%
MANDE	0	0%
MARATHI	0	0%
NATIVE AMERICAN LANGUAGES	0	0%
NEPALI	0	0%
NORWEGIAN	0	0%
No Data	0	0%
ORIYA	0	0%
OTHER LANGUAGES	0	0%
PANJABI	0	0%
PASHTO	0	0%
PILIPINO	0	0%
POLISH	0	0%
PORTUGUESE	0	0%
RUSSIAN	0	0%
SAMOAN	0	0%
SERBIAN	0	0%
SHANGHAI	0	0%
SHONA	0	0%
SIKKIMESE	0	0%
SINDHI	0	0%
SINHALESE	0	0%
SOMALI	0	0%
SOTHO	0	0%
SPANISH	20	36%
SWAHILI	0	0%
SWEDISH	0	0%

TAIWANESE/FORMOSAN/MIN NAN	0	0%
TAMIL	0	0%
TELUGU	0	0%
THAI	0	0%
TIBETAN	0	0%
TIGRINYA	0	0%
TIWA	0	0%
TURKISH	0	0%
UKRAINIAN	0	0%
URDU	0	0%
VIETNAMESE	0	0%
YORUBA	0	0%
Total Responses	55	

